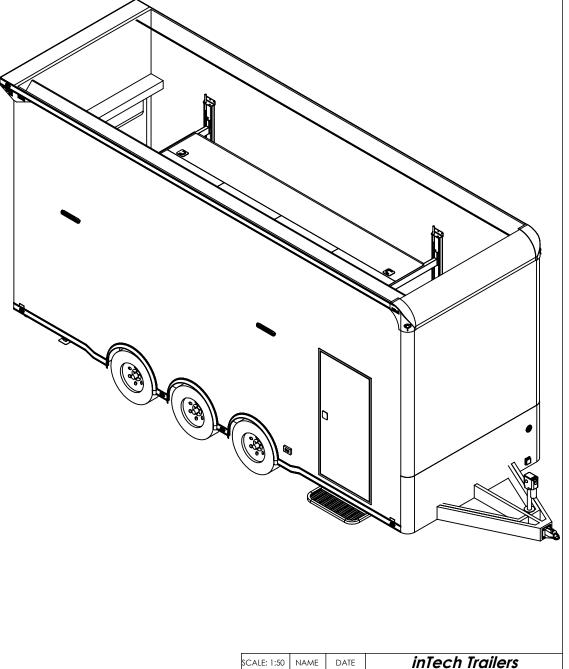
NO.	FILE NAME	DESCRIPTION	QTY.
1	Axle, Dexter	6000#, 22.5 UP, 93HF, 78AB T	3
10	BSL Cabinet, Overhead		1
11	BSL Cabinet, Straight Base		1
12	Bar Lock		2
13	Battery Box		1
14	Battery Vent		1
15	Bumpers	1"	1
16	Cast Corners		1
17	Caster Wheel		2
19	Clearance Light	Red Lens	9
20	Coupler - Flat Nose	25K - Bulldog	1
21	Cover, Spring Assist		1
22	D-Ring	5,000	8
23	Door, Entrance	36" x 78"	1
24	In-Floor Compartment	Hydraulics Box (14"x34")	1
25	Jack, Power	4500#	1
26	Jack, Rear Stabilizer		2
27	LICENSE PLATE BRACKET		1
28	Lift Assembly SS -BSL	14'	1
29	Lift Ramp Storage Assembly		1
30	Light	18" 12v LED	6
31	Light, License Plate		1
32	Load Center	30 Amp L/C - 60 Amp Conv	1
33	Loading Light - LED	13.7" 12V Loading Light	3
34	Motorbase Plug	30 Amp	1
35	Outlet	120V 20 Amp	4
36	Outlet	Lift Control Plug	1
37	Ramp Extension	16" Transition Flap	1
39	Reflector	Amber	2
40	Slide Out Step	36" Wide	1
41	Spare Tire Assembly		1
42	Switch	12v Cutoff	1
43	Switch	2 - 12V Switches	1
44	Switch	1 - 12V Switch	1
45	Tail Light	Slimline	4
46	Tire	ST235/80R16	6

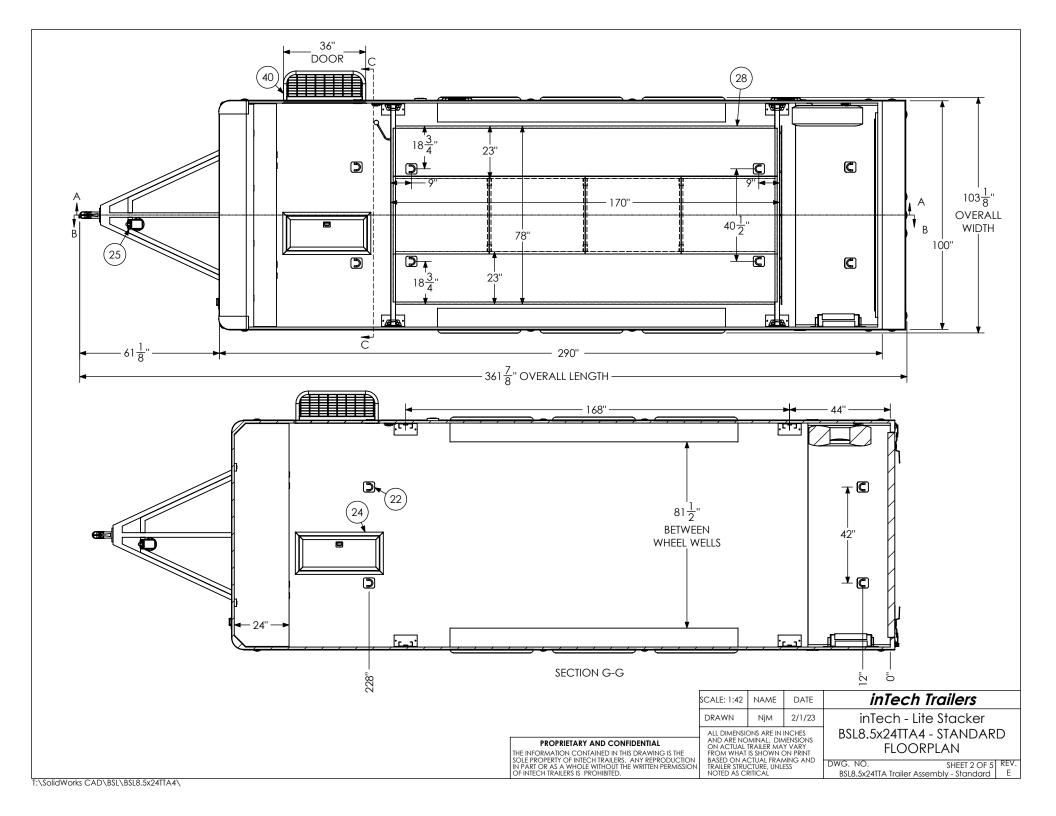


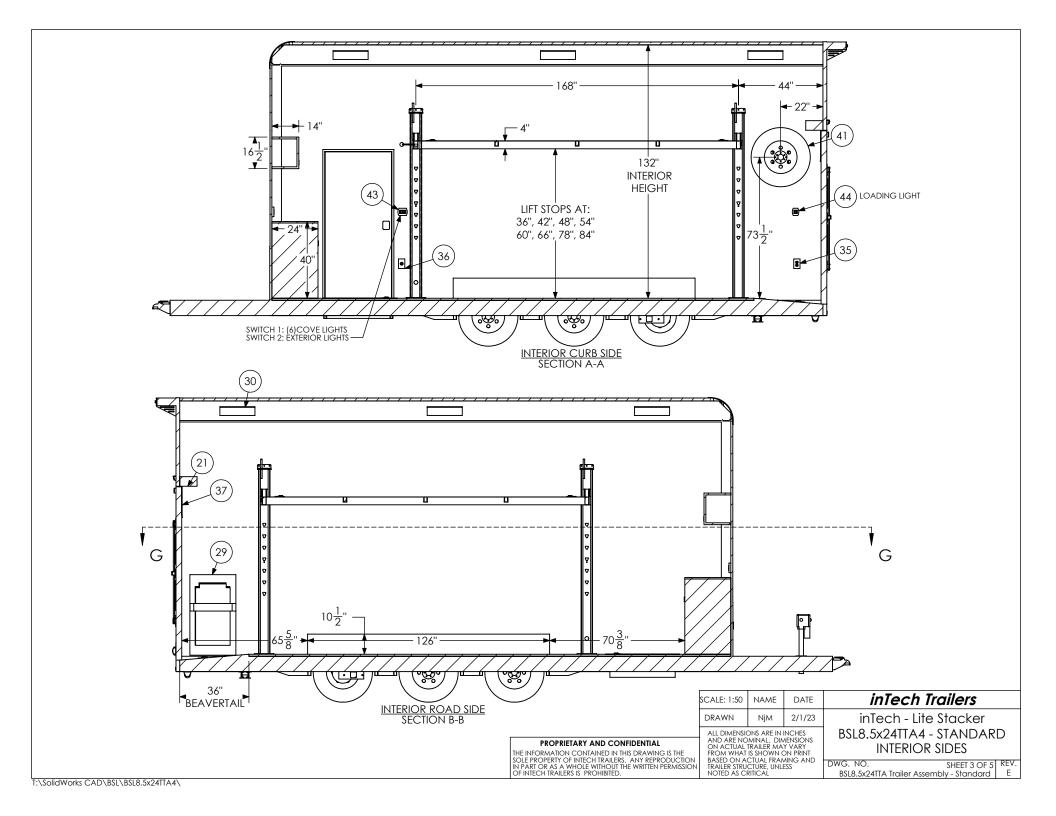
## PROPRIETARY AND CONFIDENTIAL

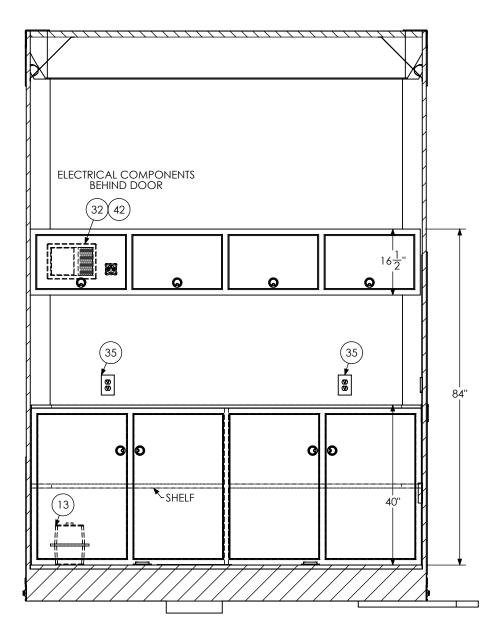
THE INFORMATION CONTAINED IN THIS DRAWING IS THE SOLE PROPERTY OF INTECH TRAILERS. ANY REPRODUCTION IN PART OR AS A WHOLE WITHOUT THE WRITTEN PERMISSION OF INTECH TRAILERS IS PROHIBITED.

inTech - Lite Stacker 2/1/23 DRAWN ALL DIMENSIONS ARE IN INCHES AND ARE NOMINAL. DIMENSIONS ON ACTUAL TRAILER MAY VARY FROM WHAT IS SHOWN ON PRINT BASED ON ACTUAL FRAMING AND TRAILER STRUCTURE. UNLESS NOTED AS CRITICAL BSL8.5x24TTA4 - STANDARD BOM

WG. NO. SHEET 1 OF 5 BSL8.5x24TTA Trailer Assembly - Standard E DWG. NO.







INTERIOR FRONT SECTION C-C

## PROPRIETARY AND CONFIDENTIAL

THE INFORMATION CONTRIBUTION IS THE SOLE PROPERTY OF INTECH TRAILERS. ANY REPRODUCTION IN PART OR AS A WHOLE WITHOUT THE WRITTEN PERMISSION OF INTECH TRAILERS IS PROHIBITED.

SCALE: 1:24	NAME	DATE	inTech Trailers
DRAWN	NjM	2/1/23	inTech - Lite Stacker

ALL DIMENSIONS ARE IN INCHES AND ARE NOMINAL. DIMENSIONS ON ACTUAL TRAILER MAY VARY FROM WHAT IS SHOWN ON PRINT BASED ON ACTUAL FRAMING AND TRAILER STRUCTURE. UNLESS NOTED AS CRITICAL

BSL8.5x24TTA4 - STANDARD INTERIOR FRONT

DWG. NO. WG. NO. SHEET 4 OF 5 REV. BSL8.5x24TTA Trailer Assembly - Standard E

